### WiFi CO, and Indoor Air Quality Monitor




Your data, anytime, anywhere

- Records CO<sub>2</sub> and Indoor Air Quality (IAQ) with alarms
- Measures:
  - · CO,
  - Temperature
  - Humidity
  - VOCs
  - Particulate Matter
  - Pressure
- Automatically uploads data to the EasyLog Cloud
- Coloured status ring shows IAQ level
- Audible and visual alert with email and SMS notifications available
- Detects VOCs from paints, lacquers, paint strippers, cleaning products, furnishings, glues, adhesives and alcohol
- Control multiple devices and view data anywhere with EasyLog Cloud and App
- Power supply included
- Internal back-up battery if power interrupted



The EL-WEM+ continually monitors Indoor Air Quality, with a coloured status ring to display the IAQ level at a glance. It also automatically uploads data to the EasyLog Cloud, allowing your complete set of data measurements to be viewed, analysed and downloaded from any internet-enabled device.



The IAQ level is rated in five levels from Excellent to Inadequate, and if it reaches either of the two lowest levels the status ring turns red. Using the EasyLog Cloud, you can set emails and SMS messages to notify you as soon as this happens. You can also activate an audible alert sounder, and set a daily Do Not Disturb period if you wish.

The EL-WEM+ is simple to set up, with a single button press and the EasyLog Cloud App.

To maintain accuracy, the CO<sub>2</sub> sensor in the EL-WEM+ automatically self-calibrates when operating.

A power supply is included and the unit also has an internal back-up battery, allowing it to continue operating in low power mode if mains power is temporarily lost.



The status ring indicates the current IAQ level at a glance





Your data, anytime, anywhere

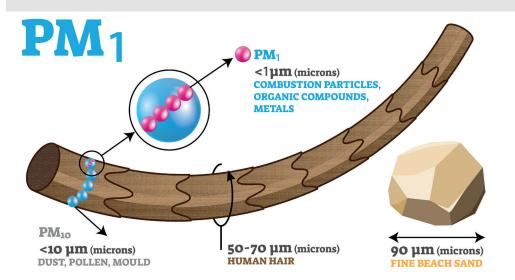
## What Contributes to Indoor Air Quality?

Air quality is a key contributor to feeling comfortable, and staying healthy, at work and in the home. The EL-WEM+ uses a silent fan to sample the air around it, the internal sensors measuring five important factors.



### Particulate Matter (PM)

Tiny particles that hang in the air include pollen, dust, mould spores and soot from engines and fires. In high concentrations these can cause allergic reactions and health problems. The EL-WEM+ measures three types: PM10, PM2.5 and the extremely small PM1.



#### **Temperature**

Our bodies immediately sense if we are too hot or too cold, but temperature changes can also cause physical reactions that affect our susceptibility to viruses and other airborne diseases. Poor temperatures can also accelerate the growth of mould and bacteria on indoor surfaces.

### **Humidity**

The amount of moisture in the air can affect how well our bodies can maintain a comfortable internal temperature. Low levels can lead to irritated skin and eyes, and high humidity can stimulate mould growth.

### **Volatile Organic Compounds (VOCs)**

VOCs are gases and chemicals in the air that can have health effects. Many common chemicals and materials emit VOCs, sometimes over long periods of time. These include paint and varnishes, cleaning products and air fresheners, plastics, fabrics and many more.

#### CO

Exposure to CO, can produce a variety of health effects. These may include dizziness, restlessness, difficulty breathing, sweating, tiredness, increased heart rate and elevated blood pressure. High CO, readings can also indicate poor ventilation.

### **Air Pressure**

High atmospheric pressure can exacerbate joint pain and contribute to headaches and migraines. It can also have an effect on blood pressure and blood sugar levels.

## **How Can I Improve Indoor Air Quality?**

The easiest and most important way is to open windows to allow fresh air in, and also to encourage air circulation by opening any internal doors. Also use fans and ventilators where available, and keep rooms clean and free of dust and pet hair. Remove sources of pollutants such as chemicals and cleaning products, and make sure all sources of combustion emissions (such as boilers and cookers) are clean and well maintained. Air conditioning systems and dehumidifiers can help keep both the temperature and humidity within comfortable







Your data, anytime, anywhere

## IAQ RATING INDEX

Indoor Air Quality is scored out of 25, by adding together scores out of 5 for five measured parameters. The total score determines the IAQ rating, on five levels, from Excellent down to Inadequate. The status ring colour on your EL-WEM+ matches the IAQ rating.

IAQ Rating	Excellent	Good	Fair	Poor	Inadequate
IAQ Score	≥ 23 points	≥ 20 points	≥ 15 points	≥ 10 points	< 10 points

The IAQ score is calculated as follows:

	Temperature °C	Humidity % RH	VOC Index	PM10 μg/m³	CO <sub>2</sub> ppm
5 points	18 ∢ T ≼ 21	40 ≤ RH ≤ 60	VOC < 50	PM < 33	CO <sub>2</sub> < 600
4 points	17 < T < 18 21 < T < 22	30 ≤ RH < 40 60 < RH ≤ 70	51 ≤ VOC < 100	33 ≤ PM < 58	600 ≤CO <sub>2</sub> < 800
3 points	16 « T < 17 22 < T « 23	20 < RH < 30 70 < RH < 80	101 ≤ VOC < 150	58 ≤ PM < 75	800 ≤ CO <sub>2</sub> < 1500
2 points	15 < T < 16 23 < T < 24	10 < RH < 20 80 < RH < 90	151 ≤ VOC < 200	75 < PM < 91	1500 ≤ CO <sub>2</sub> < 1800
1 point	T < 15 T > 24	RH < 10 RH > 90	VOC ≽ 201	PM ≽ 91	CO <sub>2</sub> ≥ 1800

- Example: Temperature 10°C (1 point), Humidity 9% (1 point), VOC 220 (1 point), PM10 96 (1 point), CO<sub>2</sub> 1850 (1 point) = 5 points total, IAQ rating is Inadequate.
- You can find a copy of this table, including Temperature in °F, by clicking the ? help icon next to the measurement readings in the EasyLog Cloud.

### **CONNECTING TO THE CLOUD**

Plug in the power supply, then press the central button to turn the device on.

2

Download and login to the EasyLog Cloud App on your mobile device. Select "Setup Device" and follow the onscreen instructions to add your EL-WEM+.

You can now view the EL-WEM+'s data and change settings either in the EasyLog Cloud App or by visiting your account at: www.easylogcloud.com









# EasyLog Cloud Your Data: Anytime. Anywhere.



Easily access your most important data, anywhere



and SMS





Connect data loggers from multiple sites in one account



Remotely manage all of your data logger devices



Graph, review and analyse your data



Audits are easy with our event log system



Secure Cloud storage



Configurable user profiles

### **EasyLog Cloud App**

Available for Android and Apple devices, the EasyLog Cloud app enables you to monitor and manage your wireless sensors on the go.





Access your vital data from any internetenabled computer, tablet or mobile device with EasyLog Cloud. From single locations to worldwide operations, the system is perfectly scalable and can run through your existing wireless networks.

Critical events are notified to specific users in seconds via an alarm system that's easily tailored to your exact requirements.

Data is accessible 24/7 and powerful online tools make it simpler than ever to view, compare and analyse readings. An audit trail is automatically created that includes both system and data events.

Starter and Professional accounts are available, always flexible and with no locked-in contracts.





## Your data, anytime, anywhere

## CO, CALIBRATION

To maintain the accuracy of your EL-WEM+, there are two calibration features on the device: automatic and manual calibration.

Automatic self-calibration ensures long-term stability without the need for any manual action from the user. This method of calibration assumes that the sensor is exposed to background atmospheric CO<sub>2</sub> concentrations of ~400ppm at least once per week. If your device is rarely exposed to background CO<sub>2</sub> concentrations (i.e. 'fresh air'), you should carry out a manual recalibration (see below) on a regular basis, ideally once per week.

Manual recalibration can be carried out to restore the accuracy of the CO<sub>2</sub> reading immediately at any time; expose the device to fresh air by placing it outside or next to an open window. Press the Power button for more than 10 seconds to start the process and your EL-WEM+ will recalibrate itself.



### **INCLUDED IN THE BOX**



**EL-WEM+** 



**PSU Power supply** 

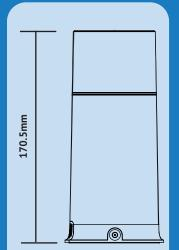


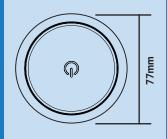
**3 x ADAPTORS** 



## **CABLE**

### **DIMENSIONS**





## **ALSO IN THE RANGE**



Visit lascarelectronics.com/data-loggers to see our full range of data loggers and measuring devices

### SPECIFICATIONS UK CE X





**EL-WEM+** 





SPECIFICATIONS CA		
Particulate Matter		
Particle Size Measured	PM1, PM2.5, PM10	
Temperature		
Measurement Range	-20 to +60°C	
Resolution	0.1°C	
Measurement Accuracy	±0.6°C at 15°C	
Humidity		
Measurement Range	0 to 95%RH	
Resolution	1%RH	
Measurement Accuracy	±3%	
Volatile Organic Compounds (VOC)		
Biogenic VOC Accuracy	±5%	
Pressure		
Measurement Range	300 to 1100mbar	
Measurement Accuracy	±0.6mbar	
Carbon Dioxide (CO <sub>2</sub> )		
Measurement Range	0 to 40,000ppm	
Measurement Accuracy	±3%	
Auto-calibration	Yes	
Dimensions		
Height x Diameter	170.5 x 77mm	





The appliance can be used by children from 8 years and above and persons with reduced physical, sensory or mental capabilities or lack of experience and knowledge if they have been given supervision or instruction concerning use of the appliance in a safe way and understand the hazards involved. Children shall not play with the appliance. Cleaning and user maintenance shall not be made by children without supervision. This appliance must only be supplied at safety extra low voltage corresponding to the marking on the appliance. This appliance contains batteries that are only replaceable by skilled persons. WARNING: For the purpose of recharging the battery, only use the power supply model: ICP06C-050-1000B provided with this appliance.

